

### PROPOSED Greenhouse Gas Pollution Standard For Transportation Planning

September 2021



**COLORADO** Department of Transportation



This proposed standard seeks to reduce pollution and greenhouse gas emissions from the transportation sector, improve air quality, reduce smog and provide more travel options for Coloradans.



The Colorado Department of Transportation and its Governor-appointed Commission has proposed this standard.



# Background for Understanding this Rule



- ✓ Greenhouse gas emissions
- Transportation Planning
- Government agencies and regio planning organizations
- Passenger Cars (not trucks or ai





# Where Did the Idea for This Rule Come From?

# House Bill 19-1261- Climate Action Plan to Reduce Pollution

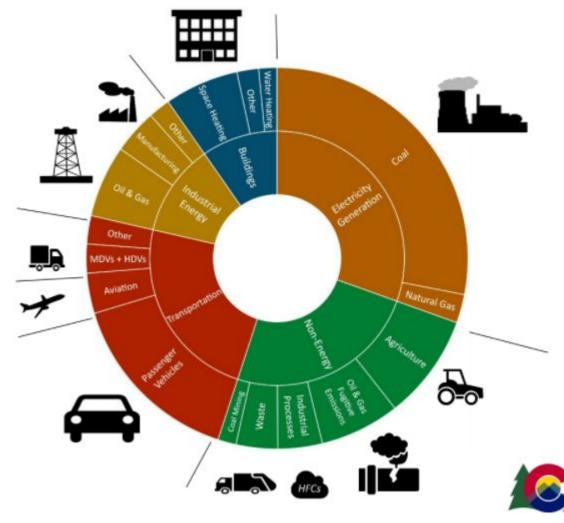
• Reduce GHG emissions 26% by 2025, 50% by 2030, and 90% by 2050

#### Colorado Greenhouse Gas Roadmap

 A list of near term actions the state will pursue over the next one to two years to make significant progress toward the Climate Action Plan goals.

#### Senate Bill 21-260

• Made the Roadmap recommendation for transportation planning a requirement.





# Overview



The Colorado Department of Transportation and 5 "metropolitan planning organizations" that represent different regions of the state:

Denver: Denver Regional Council of Governments (DRCOG)

Colorado Springs: Pikes Peak Area Council of Governments (PPACG)

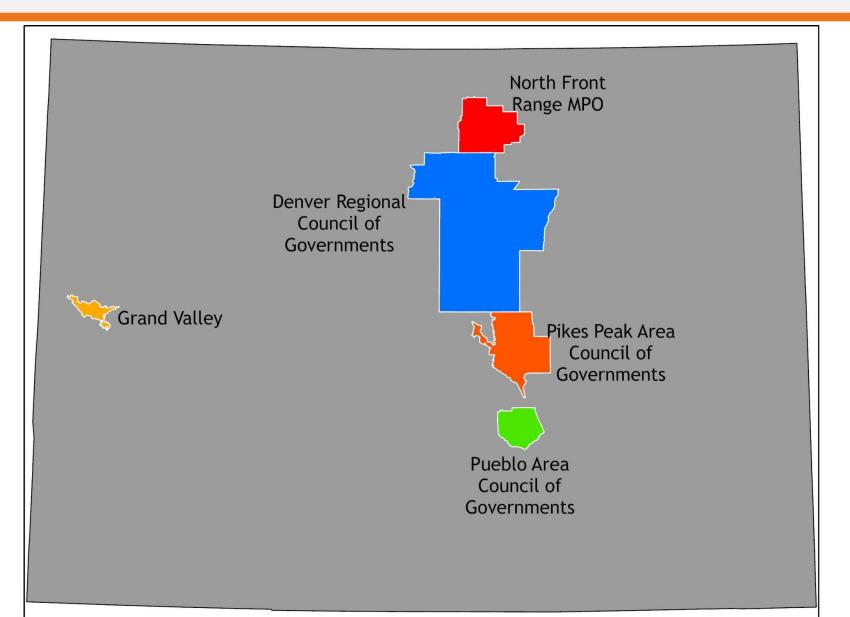
Ft Collins/Greeley: North Front Range Metropolitan Planning Organization (NFRMPO)

Pueblo: Pueblo Area Council of Governments (PACOG)

Grand Junction: Grand Valley Metropolitan Planning Organization (GVMPO)



# Colorado's Planning Agencies



- Denver Regional Council of Governments (DRCOG)
- Grand Valley MPO (GVMPO)
- North Front Range MPO (NFRMPO)
- Pikes Peak Area
  Council of
  - Governments (PPACG)
- Pueblo Area Council of Governments (PACOG)



CDOT and each metropolitan planning organization must adopt long-range transportation plans that reduce GHGs to set reduction levels.

Each plan must be "modeled" to make this determination.

There is a specific GHG reduction level for each of four years:

- · 2025
- · 2030
- · 2040
- · 2050

Each agency has a GHG reduction level specific just to them.

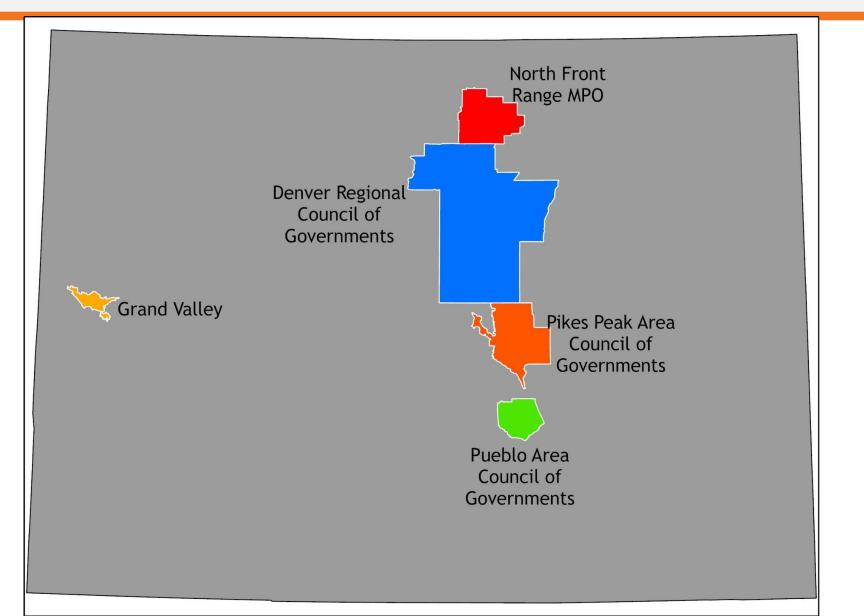


| Table 1: GHG Transportation Planning Reduction Levels |  |                                     |  |   |  |   |  |   |
|---|--|-------------------------------------|--|---|--|---|--|---|
| Regional<br>Areas                                     | 2025<br>Baseline<br>Projections<br>(MMT) | 2025<br>Reduction<br>Level<br>(MMT) | 2030<br>Baseline<br>Projections<br>(MMT) | 2030<br>Reducti<br>on<br>Level<br>(MMT) | 2040<br>Baseline<br>Projections<br>(MMT) | 2040<br>Reduct<br>ion<br>Level<br>(MMT) | 2050<br>Baseline<br>Projections<br>(MMT) | 2050<br>Reducti<br>on<br>Level<br>(MMT) |
| DRCOG   | 14.9                                     | 0.27                                | 11.8                                     | 0.82                                    | 10.9                                     | 0.63                                    | 12.8                                     | 0.37                                    |
| NFRMPO  | 2.3                                      | 0.04                                | 1.8                                      | 0.12                                    | 1.9                                      | 0.11                                    | 2.2                                      | 0.07                                    |
| PPACG   | 2.7                                      | N/A                                 | 2.2                                      | 0.15                                    | 2.0                                      | 0.12                                    | 2.3                                      | 0.07                                    |
| <u>GVMPO</u>  | 0.38                                     | N/A                                 | 0.30                                     | 0.02                                    | 0.30                                     | 0.02                                    | 0.36                                     | 0.01                                    |
| PACOG   | 0.50                                     | N/A                                 | 0.40                                     | 0.03                                    | 0.30                                     | 0.02                                    | 0.4                                      | 0.01                                    |
| CDOT/No<br>n MPO                                      | 6.7                                      | 0.12                                | 5.3                                      | 0.37                                    | 5.2                                      | 0.30                                    | 6.1                                      | 0.18                                    |
| TOTAL   | 27.4                                     | 0.5                                 | 21.8                                     | 1.5                                     | 20.6                                     | 1.2                                     | 24.2                                     | 0.7                                     |

#### Table 1: CUC Transportation Planning Poduction Lovela




# Colorado's Planning Agencies



- Denver Regional Council of Governments (DRCOG)
- Grand Valley MPO (GVMPO)
- North Front Range MPO (NFRMPO)
- Pikes Peak Area
  Council of
  - Governments (PPACG)
- Pueblo Area Council of Governments (PACOG)



### Focusing on What Matters



- Not every project can be modeled and not every project should be.
- This proposed standard focuses on "regionally significant" projects that really impact how Coloradans choose to move.



Standard allows for selection of optional GHG Mitigation Measures IF needed to demonstrate compliance.

A subsequent policy document will provide the specifics on these measures, which could include:

- Addition of transit resources (infrastructure/service/funding)
- Improving pedestrian and bike access/resources
- Emission reductions on construction projects
- Encouraging equitable transit oriented development
- Improving first and final mile connections to transit
- Encouraging more efficient vertical land use and parking





- If CDOT or an MPO <u>can not</u> demonstrate that these reduction levels are met, even after committing to Mitigation Measures, the draft standard requires that:
  - CDOT use 10-Year Plan funds on projects that reduce GHG emissions
  - MPOs that receive certain federal funds use those funds on projects or Mitigation Measures that reduce GHG emissions
- Importantly, this provision does NOT take away funding.



The draft standard also provides that the Transportation Commission may waive the funding restrictions to allow specific projects to move forward, IF an agency can show:

- There was significant effort and priority placed, in total, on projects and Mitigation Measures that reduce GHG emissions
- That such waiver <u>will not</u> result in a substantial increase in GHG emissions when compared to the required reduction levels in the Rule



#### The Proposed Standard

https://www.codot.gov/programs/environmental/greenhousegas

- Rule, Fact Sheet and Frequently Asked Questions
- Cost/Benefit and Regulatory Analysis
- Many of these materials are available in Spanish

#### Greenhouse Gas Roadmap

https://energyoffice.colorado.gov/climate-energy/ghg-pollution-reduction-ro admap



Written comments welcome at any time during the 60-Day Written Comment Period: 8/13- 10/15.

Join any one of 9 hearings--virtually or in person--and make a comment.

- Grand Junction, 9/17
- Denver, 9/23
- CO Springs, 9/24
- Littleton, 9/27
- Limon, 9/29
- Fort Collins, 9/30
- Glenwood Springs, 10/4
- Firestone, 10/5
- Durango,10/7

More information can be found here:

https://www.codot.gov/programs/enviro nmental/greenhousegas/publichearing



Thank you